West Bengal State AIDS Prevention & Control Society

> Health Camps for returnee migrants & their families, 2017-18 West Bengal



# Surendra Gupta, IAS

Secretary Department of Health & Family Welfare, Govt. of West Bengal & Project Director, WBSAP&CS

# Foreword

Sentinel Surveillance data showed that prevalence of HIV infection among the migrants and their spouses is considerably higher than the non-migrants & their spouses.

These out-migrants usually return during festival time to their native places. In order to reach them & their spouses, a total number of 42 intensive health camps and communication campaigns were conducted by West Bengal State AIDS Prevention & Control Society in collaboration with District Health and Family Welfare Samitis at predetermined strategic locations of the high outmigration blocks/villages during the festival season.

I am thankful to district administration, NGO TI partners implementing LWS, SIA & other intervention programmes, DAPCUs and all the staffs of WBSAP&CS to make the programme successful.

I would like to complement & record my appreciation to the entire team of Targeted Intervention (TI) Division, WBSAP&CS for successfully conducting the programme.

I would also like to complement Monitoring & Evaluation (M&E) Division, WBSAP&CS for bringing out this publication.

Sd/-Secretary, Department of Health & Family Welfare & Project Director, WBSAP&CS

# CONTENTS

Background	1
Glimpse of Health Camps for returnee migrants & their families' 2017-18	2
District-wise facts & figures	3

Migration is perceived to be an independent risk factor for HIV. HIV transmission largely depends on the dynamics of migration process. Though the HIV Sentinel Surveillance 2016-17 indicates a declining trend of prevalence among the Migrant Lobourer (0.80%) in West Bengal, still in order to consolidate what so ever has been achieved, there is always a need to reach out those migrants and their spouses with HIV related services tailored for the group apart from the activities couched in the Revised Migrant Strategy already in implementation phase at Migrant Destination sites.

The best time to reach out the migrants is the time when they return home to their villages/native places. This happens during the major festival seasons like Durga Puja, Kalipuja, Eid etc and crop yielding seasons. Hence, intensive package of health and communication activities timed accordingly would reach out to maximum number of migrants and their spouses. Returnee migrants are also often labour contractors or peer group leaders who may in turn pave the way for youth to migrate after the current crop yielding/ festival season. Positioning health services at their doorstep i.e. the home districts of the migrants would also address the limitations of access to services by migrants at destination caused due to paucity of time on the part of migrants as payment for work is based on the time spent on shifts. At the same time it would create access to HIV services for spouses and partners of migrants who are often left behind at source.

Ministry of Health & Family Welfare, National AIDS Control Organisation, Government of India has suggested for initiating activities through Government of West Bengal agencies and West Bengal State AIDS Prevention & Control Society to provide services keeping in view the importance of provision of prevention services for migrants and their spouses.

West Bengal State AIDS Prevention & Control Society (WBSAP&CS), under Department of Health, Govt. of West Bengal, had organized forty two (42) Intensive Health Camps with IEC Campaigns for returnee migrants & their families across eight (8) districts of our State.

Main focus was to create awareness on HIV/AIDS issues among returnee migrants & their spouses. These camps were focused on all basic information regarding modes of transmission of HIV, preventive methods, myths and misconceptions about HIV and AIDS. The information dissemination was a crucial need as majority of camp attendees including large number of returnee migrants are from rural areas and don't have ready access to such information.

### Glimpse of Intensive Health Camps for returnee migrants & their families' 2017-18

Total number of districts in th	Total number of districts in the State :		
Total number of districts whe	ere Intensive Health Camps organized	:	8
Total number of Intensive He	ealth Camps organized	:	42
Total number of people atte	ended	:	15792
Percentage of female camp	o attendees	:	49%
Total number of Migrants/ th	eir spouses attended	:	8560
Total number of attendees c	counselled & tested regarding HIV	:	8124
Number of attendees found	to be HIV reactive	:	14
Number of HIV reactive atte	ndees linked with nearby ICTC	:	14
Total number of Migrants/ th	eir spouses counselled & tested regarding HI\	<i>'</i> :	6603
Number of Migrants/ their sp	oouses found to be HIV reactive	:	10
Number of HIV reactive Mig	rants/ their spouses linked with nearby ICTC	:	10
HIV sero-reactivity %	Total	:	0.18%
	Among migrants/ their spouses	:	0.16%
	Among non-migrants	:	0.28%
Total number of attendees o	counselled regarding STI	:	2807
Total number of attendees t	reated for STI	:	1508

### District-wise Facts & Figures

of

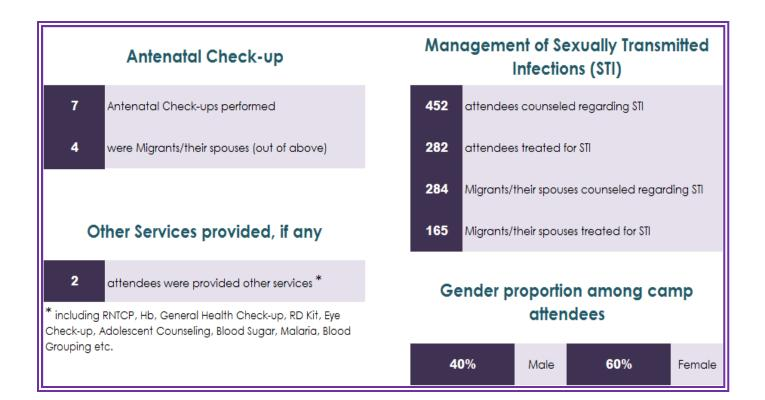
### Intensive Health Camps for returnee migrants & their families' 2017-18



## **PASCHIM BARDHAMAN**

	Name of the Block/ Municipality	No. of camps organised
	Nume of the block/ Monicipality	5
	Kankasha	1
S Street	Andal	1
and the	Raniganj	1
	Pandabeswar	1
	Barabani	1

	Basic Information			
	5	camps organized		
	1837	people attended these camps		
	367	people attended per camp		
	512	were Migrants/ their spouses (out of total attendees)		
	28%	attendees were Migrants or their spouses		
		Testing of HIV		
No. of attendees found to be HIV	1058	attendees counseled regarding HIV	sero-re	HIV eactivity %
reactive	1058	attendees tested for HIV		g migrants / spouses)
2	58%	of attendees tested for HIV	0	.22%
HIV sero-reactivity %	453	Migrants/their spouses counseled regarding HIV	sero-re	HIV eactivity %
(Total)	453	Migrants/their spouses tested for HIV		ong non- grants)
0.19%	88%	of Migrants/their spouses tested for HIV (out of Migrants/ their spouses attendees)	0	.17%



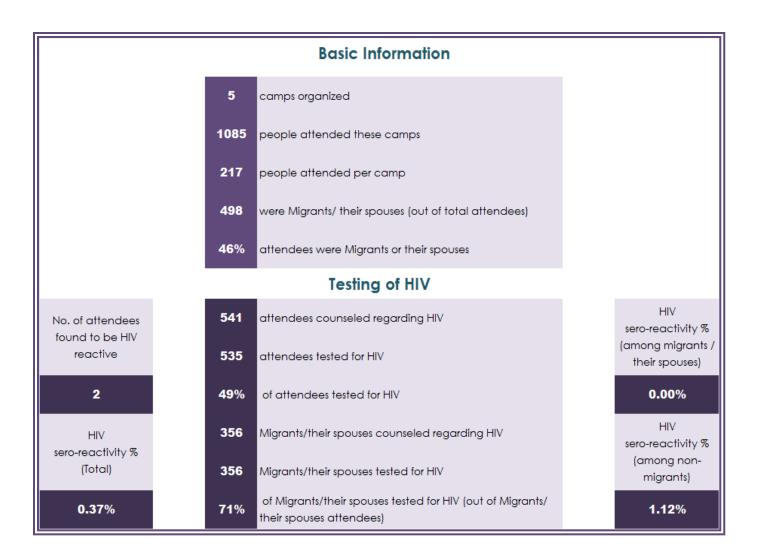
1. October

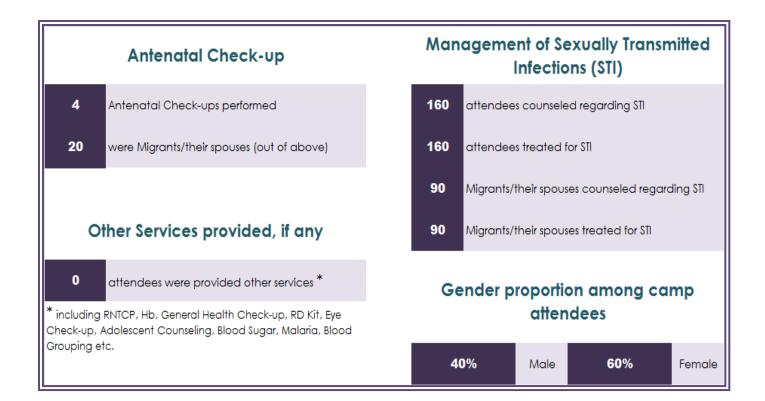
2. November

- 1. Maharashtra 4. Delhi/ NCR
- 2. Orissa 5. Rajasthan
- 3. Tamilnadu

### COCHBEHAR

	Name of the Block/ Municipality	No. of camps organised
		5
<u> </u>	Cochbehar-II	1
E E	Cochbehar-II	1
er ( 15	Dinhata-II	1
J. J. J.	Tufanganj-l	1
thebreak for	Tufanganj-II	1





2. October 3. November

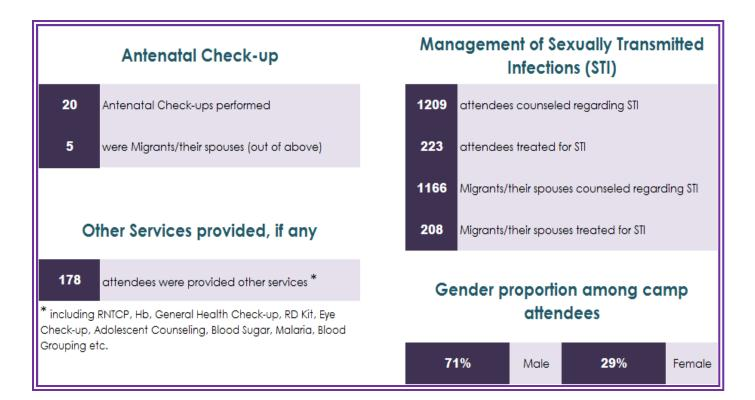
- 4. Karnataka
- 5. Bhutan
- 6. Kerala

- 7. Delhi/NCR
- 8. Rajasthan

### DAKSHIN DINAJPUR

	Name of the Block/ Municipality	No. of camps organised 10
5 manut 20	Bakirghat	1
	Balurghat	1
25	Banshihari	1
8	Banshihari	1
Ser S	Harirampur	1
775-75	Hill	1
m 2 m	Kumarganj	1
yer yrsa	Kushmandi	1
3, 3 4, 1	Gangarampur	1
and the forder	Tapan	1

	Basic Information			
	10	camps organized		
	5759	people attended these camps		
	576	people attended per camp		
	4266	were Migrants/ their spouses (out of total attendees)		
	74%	attendees were Migrants or their spouses		
		Testing of HIV		
No. of attendees found to be HIV	3323	attendees counseled regarding HIV		HIV sero-reactivity %
reactive	2829	attendees tested for HIV		(among migrants / their spouses)
3	49%	of attendees tested for HIV		0.11%
HIV sero-reactivity %	3258	Migrants/their spouses counseled regarding HIV		HIV sero-reactivity %
(Total)	2815	Migrants/their spouses tested for HIV		(among non- migrants)
0.11%	66%	of Migrants/their spouses tested for HIV (out of Migrants/ their spouses attendees)		0.00%



- 1. September
- 2. October

#### Major Destination States/ Country of returnee migrants:

1. Gujrat

3. Kerala

2. Tamilnadu

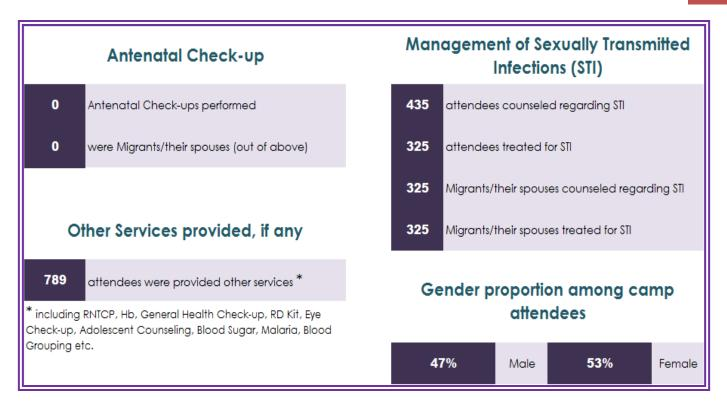
3

4. Mumbai

## DARJEELING

	Name of the Block/ Municipality	No. of camps organised
siz-		5
K	Progoti Gram	1
Real Real	Sukna	1
	Mirik	1
Star Star	Phansidewa	1
. The boulet	Siliguri	1

	Basic Information			
	5	camps organized		
	789	people attended these camps		
	158	people attended per camp		
	679	were Migrants/ their spouses (out of total attendees)		
	86%	attendees were Migrants or their spouses		
		Testing of HIV		
No. of attendees found to be HIV	325	attendees counseled regarding HIV		HIV sero-reactivity %
reactive	325	attendees tested for HIV	(*	among migrants / their spouses)
3	41%	of attendees tested for HIV		0.92%
HIV sero-reactivity %	325	Migrants/their spouses counseled regarding HIV		HIV sero-reactivity %
(Total)	325	Migrants/their spouses tested for HIV		(among non- migrants)
0.92%	48%	of Migrants/their spouses tested for HIV (out of Migrants/ their spouses attendees)		0.00%



1. October

2. November

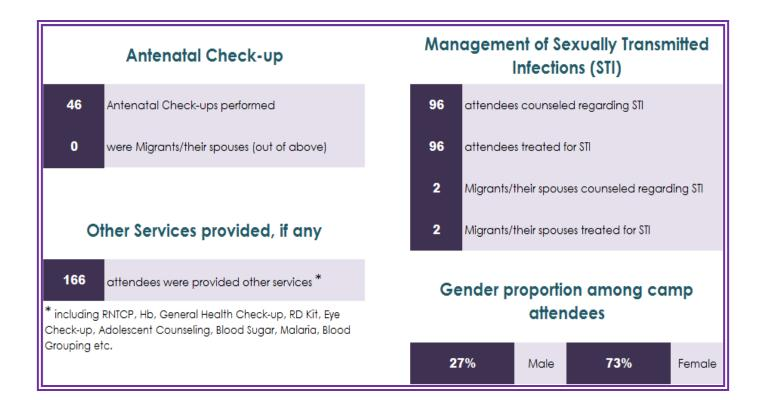
3. Kerala

- 1. Rajasthan
- 2. Bhutan

### **SOUTH 24 PARGANAS**

	Name of the Block/	No. of camps organised
SC - SC - SC	Municipality	5
	Mograhat-I	1
A R	Mograhat-II	1
~~~~~~~~~~~~~~~~~~~~~~~~~~~~~~~~~~~~~~	Mograhat-II	1
- La La	Mograhat-II	1
my Ander	Baneswarpur RH	1

		Basic Information	
	5	camps organized	
	1637	people attended these camps	
	327	people attended per camp	
	126	were Migrants/ their spouses (out of total attendees)	
	8%	attendees were Migrants or their spouses	
		Testing of HIV	
No. of attendees found to be HIV	492	attendees counseled regarding HIV	HIV sero-reactivity %
reactive	492	attendees tested for HIV	(among migrants / their spouses)
1	30%	of attendees tested for HIV	0.00%
HIV	126	Migrants/their spouses counseled regarding HIV	HIV sero-reactivity %
sero-reactivity % (Total)	126	Migrants/their spouses tested for HIV	(among non- migrants)
0.20%	100%	of Migrants/their spouses tested for HIV (out of Migrants/ their spouses attendees)	0.27%



1. September

2. October

#### Major Destination States/ Country of returnee migrants:

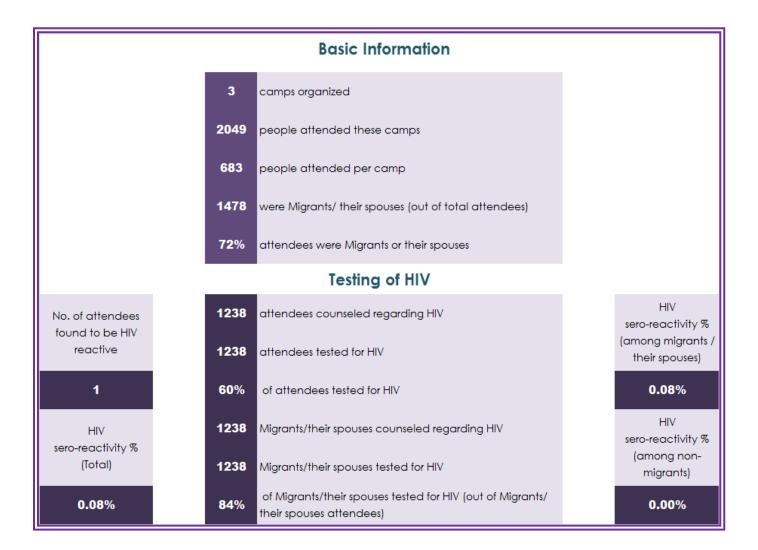
- 1. Maharashtra
- 2. Delhi/ NCR
- 3. Kerala

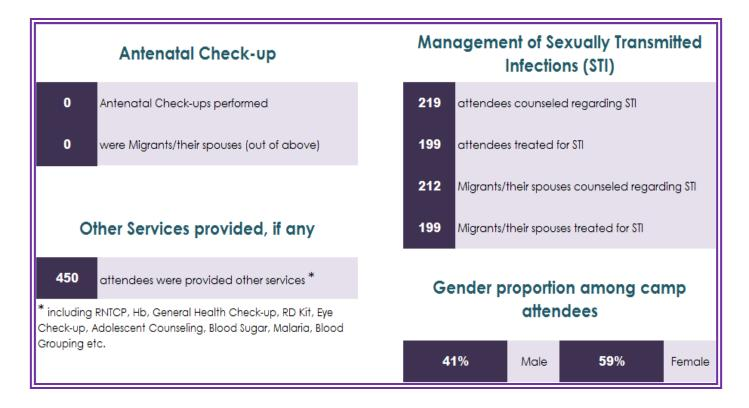
- 4. Gujrat
- 5. Haryana

6. Punjab

### **MURSHIDABAD**

	Name of the Block/	No. of camps organised
	Municipality	3
	Bharatpur II	1
	Lalgola	1
Lebros Log	Raghunathganj II	1





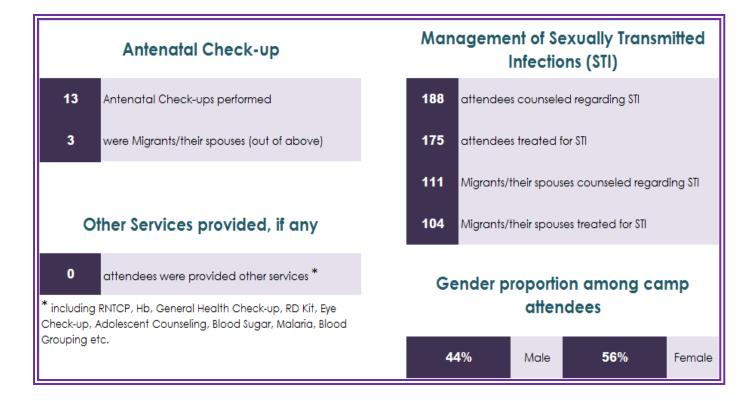
1. October	3. June
2. November	4. July

- 1. Mumbai 3. Tamilnadu
- 2. Kerala

## NADIA

1 and a second	Name of the Block/ Municipality	No. of camps organised <b>6</b>
	Ranaghat - II	1
	Tehatta-II	1
	Krishnagar -I	1
	Chapra	1
	Hanskhali	1
	Hanskhali	1

Basic Information					
	5	camps organized			
	955	people attended these camps			
	191	people attended per camp			
	376	were Migrants/ their spouses (out of total attendees)			
	39%	attendees were Migrants or their spouses			
Testing of HIV					
No. of attendees found to be HIV	452	attendees counseled regarding HIV	HIV sero-reactivity %		
reactive	443	attendees tested for HIV	(among migrants / their spouses)		
0	46%	of attendees tested for HIV	0.00%		
HIV	222	Migrants/their spouses counseled regarding HIV	HIV sero-reactivity %		
sero-reactivity % (Total)	213	Migrants/their spouses tested for HIV	(among non- migrants)		
0.00%	57%	of Migrants/their spouses tested for HIV (out of Migrants/ their spouses attendees)	0.00%		



1. October

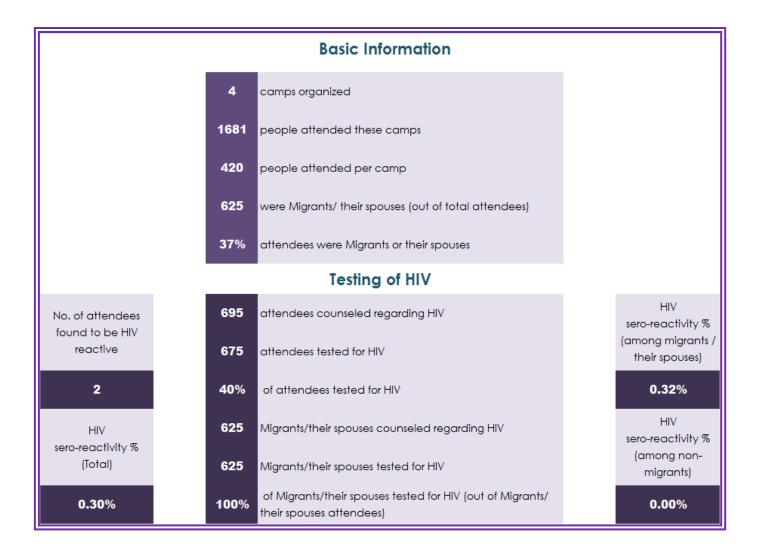
2. November

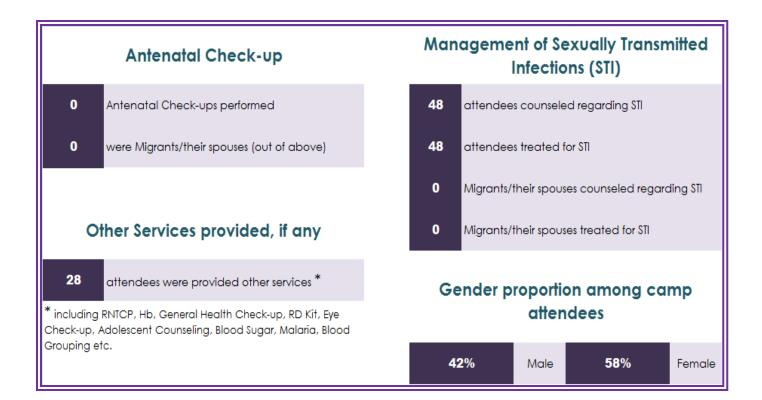
- 1. Maharashtra
- 2. Punjab
- 3. Madhya Pradesh

- 4. Nepal
- 5. Chhattisgarh

### UTTAR DINAJPUR

	Name of the Block/ Municipality	No. of camps organised
		4
and the second	Goal Pokhur - II	1
	Chopra	1
	Islampur	1
	Goal Pokhur - I	1





1. October

2. November

5. Karnataka

- 1. Maharashtra 4. Gujrat
- 2. Kerala
- 3. Tamilnadu